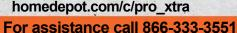




# **ENROLLMENT GUIDE**

A National Rebate Incentive Program for the National Association of the Remodeling Industry members from Home Depot

- Enroll to receive a potential semiannual rebate on all qualifying pretax purchases\*
- Participating members with semiannual net purchases of over \$12,500 will receive a 2% rebate from Home Depot\*\*
- Convenient payment options register credit cards, debit cards, checking accounts, p-cards, Pro Purchase Cards, and The Home Depot Accounts to get credit for spend
- Rebate payments are issued twice a year, within 60 days of 6/30 & 12/31
- Sign up and start saving, visit homedepot.com/c/pro\_xtra





With membership in ProXtra, you get access to benefits tailored specifically for Pros: exclusive savings, dedicated service, job-lot quantities, volume pricing, same-day delivery, and more. It's our way of showing how much we understand your needs and value your business.

Thanks,




\*Accounts must be registered/enrolled through the website above to receive rebate credit. \*\*Minimum rebate period spend of \$12,500 required to receive a rebate from Home Depot. Registration instructions to follow. The storage of account information by The Home Depot will be done in accordance with the PCI Data Security Standard (PCI DSS), which is a multifaceted security standard that includes, but is not limited to, requirements for security management, policies, procedures, network architecture, software design and other critical protective measures. This comprehensive standard is intended to help organizations proactively protect customer account data.

©2021 Home Depot Product Authority, LLC reserved.



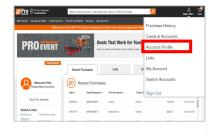
### **ENROLLMENT STEPS**

Register for ProXtra with Home Depot to take advantage of the partnership with NARI



# Create an Account C Back Eral Address Placescord Show Zip Code Phone Westy ny mobile rearbor via bod message or phone call for a file the Po 20st kystyll program The excitation meritar bandles and saving for Psis, and it's his to jun. Next

# Create a Pro Account Create a Pro Ent Account No. No. 1 The Create a Pro Account On the Create a Pro Ent Account No. No. 1 The Create a Pro Ent Account No. 1 The Create



#### 1. SIGN UP

Go to Homedepot.com/c/Pro\_Xtra and click "Join Now"

### 2. CREATE ACCOUNT

Complete required fields and check box for "Yes, enroll me in the Pro Xtra loyalty program", then click "Next"

# 3. COMPLETE REGISTRATION

Enter in your company information into the required fields, select your Business or Trade type, and click "Register for Pro Xtra"

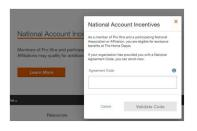
#### 4. ACCESS ACCOUNT PROFILE

Click the drop-down menu in the top right of the page and select "Account Profile"



#### 5. SCROLL TO PRICING

Scroll down the page and choose "Pricing"



#### 6. SCROLL DOWN TO NATIONAL ACCOUNT INCENTIVES

Choose Learn More
Then, enter in Agreement
Code **NARI**.
Hit validate code



## 7. ACCESS CARDS & ACCOUNTS

Click the drop-down menu in the top right of the page and select "Cards & Accounts"



#### 8. ADD CREDIT CARD

Click "Add Card"
Then input information
to add card for tracking
of spend under the
program



For any questions, call 866-333-3551 or visit homedepot.com/c/pro\_xtra

Accounts must be registered/enrolled through the website above to receive rebate credit. Minimum rebate period spend of \$12,500 required to receive a rebate from Home Depot. The storage of account information by The Home Depot will be done in accordance with the PCI Data Security Standard (PCI DSS), which is a multifaceted security standard that includes, but is not limited to, requirements for security management, policies, procedures, network architecture, software design and other critical protective measures. This comprehensive standard is intended to help organizations proactively protect customer account data.



# OPTIONAL BULK UPLOAD ENROLLMENT STEPS

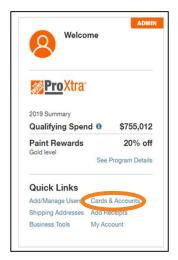
Bulk upload of credit card numbers to an existing ProXtra account



1. LOG INTO YOUR ACCOUNT FROM HOMEDEPOT.COM



3. GO TO CREDIT CARDS TAB AND CLICK ON BULK ADD CARDS



2. GO TO CARDS AND ACCOUNT PAGE IN THE OUICK LINKS



4. FILL IN INFORMATION
ON POP UP WINDOW
AND ENTER CARD FILE/
NUMBERS\*



For any questions, call 866-333-3551 or visit homedepot.com/c/pro xtra

\* - If the card is already on the account, once the upload is done it will show that a card failed. But it will not prevent the other cards from successfully uploading.